Wide Crown Staplers

SPS H: 91/8" L: 131/2" W: 5.3 lbs

Popular wide crown stapler for roofing and general woodworking.

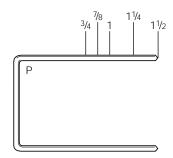


Benefits

- Ergonomic design
- Neverlube[™] design requires no lubrication
- Special wearplate and hardened safety resist granule abrasion for greater reliability

Applications

Composite Shingle Roofing and Reroofing, Felt Installation, Lath Wire, Insulation Attachment, Furniture and Cabinet Frame Assembly, Carton-to-Skid



1"Wide Crown. 16 Gauge Staples. 34" - 11/2" Lengths. Capacity 140+.

PW/PW-2" H: 81/16" L: 121/2" W: 4.9 lbs

Wide crown roofing stapler designed for fast loading and consistent flush driving.

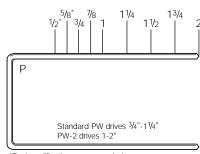


Benefits

- High load capacity (140+ staples)
- Lightweight 4.9 lbs for easy handling
- Special wearplate and hardened safety resist granule abrasion for greater reliability

Applications

Shingles, Lathing, Insulation, Insulative Sheathing, Belt Lines, Furniture/Cabinet Frames, Butt Joints, Carton-to-Skid, Roofing, Roofing Felt



*Tool modification recommended

1" Wide Crown. 16 Gauge Staples. ½" - 1 ¼" Lengths. Capacity 140+.

MW H: 93/4" L: 129/16" W: 7.4 lbs

More powerful stapler for the toughest wide crown applications.

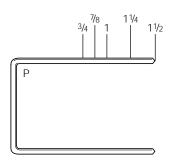


Benefits

- High load capacity (140+ staples)
- Special wearplate and hardened safety resist granule abrasion for greater reliability

Applications

Lathing, Roof and Siding Felt, Furniture Frame Butt Joints, Case Goods, Floor Insulation, Carton-to-Skid, Packaging, Belt Lines, Insulation Attachment, Furniture Frames, Butt Joints



1"Wide Crown. 16 Gauge Staples. 34" - 11/2" Lengths. Capacity 140+.